

### Penkridge Stafford

Mallard Way Penkridge Stafford Staffordshire

#### What is the commotion going on I hear you asking? Well that will be the eager buyers flocking around to take a look at this impressive three storey, five bedroom family home in Mallard Way.

If you need that little extra space that is often not found in two storey homes then come an take a look at this one as there are large rooms throughout. Comprising entrance hall with guest WC off, spacious living room and additional sitting room, extensively fitted contemporary kitchen which is open plan to the dining orangery with bi-fold doors. Over the first and second floor are five bedrooms, two of which have en-suites and a restyled shower room. Outside there are front and rear gardens and a detached double garage. Located in a popular and well regarded cul de sac in the village of Penkridge having an array of amenities, twice weekly market, popular schooling, great commuting links via the M6 & M54.

- Impressive Three Storey Detached Family Home
- Five Bedrooms & Two En-Suites
- Large Open Plan Family Room & Orangery
- Extensively Fitted Kitchen, Separate Utility
- Family Bathroom & Guest WC
- Partially Converted Double Garage

01785 71555

You can reach us 9am to 9pm, 7 days a week

4 Crown Bridge, Penkridge, Staffordshire, ST19 5AA





#### Hallway

Approached through a composite double glazed entrance door and having Karndean flooring, coving to the ceiling, stairs off to the first floor, a useful built-in storage cupboard, contemporary column style radiator and internal doors off to the guest WC.

### **Guest WC**

Fitted with a low level WC and a vanity style wash basin with mixer tap, tiled splash back and cupboard beneath. Karndean flooring and extractor fan, and radiator.

#### **Lounge** 19' 6" × 11' 4" (5.94m × 3.45m)

A spacious and bright reception room featuring a wood burning stove. Two ceiling roses, ceiling coving, two radiators, a double glazed window to the front elevation and open plan to the Orangery dining area.





### You can reach us 9am to 9pm, 7 days a week



hellopenkridge@dourishandday.co.uk

4 Crown Bridge, Penkridge, Staffordshire, ST19 5AA

### **Family Room** 11' 1" x 9' 0" (3.38m x 2.74m)

A further reception room with ceiling coving and a double glazed window to the front elevation.

### **Kitchen** 17' 1" × 10' 3" (5.20m × 3.12m)

A stunning spacious kitchen fitted with a range of contemporary wall, base & drawer units granite work surfaces over to two sides incorporating an inset sink with drainer & brushed chrome mixer tap. Integrated appliances include oven/grill, hob with splashback rising to an extractor hood over, integrated fridge/freezer and an integrated dishwasher. Inset ceiling spotlighting, an access hatch to the loft space, a contemporary style vertical wall mounted radiator, a double glazed window to the rear elevation and open plan to the Dining Room/Orangery.

### **Dining Room/Orangery** 11' 3" x 9' 8" (3.43m x 2.95m)

A bright and superb Orangery, featuring Antico flooring, floor to ceiling glazing providing excellent views of the rear garden, with the addition of double glazed bi-folding doors to the rear elevation, providing further views and access to the rear garden.

### **Utility Room** 7' 3" × 5' 5" (2.20m × 1.66m)

Fitted with a matching range of wall & base units with work surface over and splashback tiling incorporating a circular sink. Space to accommodate a washing machine. Karndean flooring, extractor fan, radiator, a wall mounted gas central heating boiler, and a double glazed door to the side elevation.

### First Floor Landing

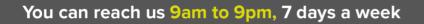
Having stairs off, rising to the second floor accommodation, radiator, and internal doors off, to;

### **Bedroom One** 12' 2" x 10' 7" (3.71m x 3.23m)

A spacious double bedroom, featuring built-in wardrobes, a double glazed window to the front elevation, radiator, and further internal door to En-suite.

### **En-Suite (Bedroom One)** 10' 4" x 4' 5" (3.16m x 1.35m)

Fitted with a white suite comprising of a low level WC, vanity wash hand basin with mixer tap & cupboard beneath and a fully tiled walk-in shower cubicle housing a mains-fed mixer shower. In addition, there is tiling to the floor, inset ceiling spotlighting, a double glazed window to the rear elevation, and towel radiator.



4 Crown Bridge, Penkridge, Staffordshire, ST19 5AA









01785 715555

hellopenkridge@dourishandday.co.uk



### **Bedroom Two** 11' 9" x 11' 4" (3.57m x 3.45m)

A second spacious double bedroom featuring two built-in wardrobe and having having a double glazed window to the front elevation, radiator, internal door to En-suite.

### **En-Suite (Bedroom Two)** 7' 5" x 5' 6" (2.26m x 1.67m)

The suite has recently been removed and waiting for the new buyer to add their own preference as a suite. Double glazed window to the rear.

### **Bedroom Five** 7' 7" x 6' 11" (2.31m x 2.12m)

Having a double glazed window to the front elevation, and radiator.

### Second Floor Landing

Having a double glazed skylight window to the rear elevation, a useful built-in airing/storage cupboard, and internal doors off, providing access to;





### You can reach us 9am to 9pm, 7 days a week

01785 715555

4 Crown Bridge, Penkridge, Staffordshire, ST19 5AA

hellopenkridge@dourishandday.co.uk

### **Bedroom Three** 13' 9" × 10' 7" (4.20m × 3.22m)

A further spacious dual-aspect double bedroom, having two fitted double wardrobes, two double glazed windows to both the front & side elevations, and radiator.

### **Bedroom Four** 13' 10'' x 10' 6'' (4.22m x 3.21m)

A further dual-aspect double bedroom, again featuring two built-in double wardrobes, two double glazed windows to both the front & side elevations, and radiator.

#### **Family Shower Room** 6' 11" x 5' 5" (2.10m x 1.66m)

Fitted with a white suite comprising of a low-level WC with concealed cistern, vanity wash basin with chrome mixer tap & cupboard beneath and double width shower area with drying area and mains fed shower. In addition there is a chrome towel radiator, tiling to the floor, part-ceramic tiling to the walls, and a double glazed skylight window to the front elevation.

### **Front Garden**

The front garden is mostly decorative stone covered with central path to the front entrance door. To the side is a wide tarmac driveway providing lots of parking.

### **Double Garage** 16' 5" x 17' 3" (5.01m x 5.27m)

The double garage has been partially divided with the rear half being previously used for catering but could easily be returned to a full double garage. Double roller remote doors to the front, power and lighting.

### **Rear Garden**

The enclosed rear garden has a patio adjacent to the home running the full width and extends to the side extending to the full length of the garage. There is also decking off the orangery and lawn.









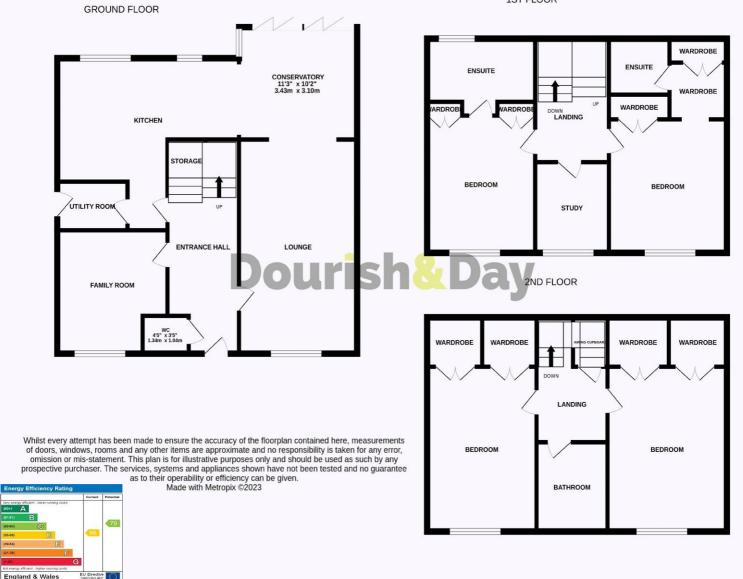
You can reach us 9am to 9pm, 7 days a week


01785 715555

hellopenkridge@dourishandday.co.uk

4 Crown Bridge, Penkridge, Staffordshire, ST19 5AA

1ST FLOOR





IMPORTANT NOTICE Dourish & Day for themselves and for the vendor or lessors of this property whose agents they are given notice that: (i) the particulars are set out as a general outline only for the guidance of intending purchasers or lessees, and do not constitute, nor constitute part of, an offer of contract, (ii) all descriptions, dimensions, references to condition and necessary permissions for use and occupation, and other details are given in good faith and are believed to be correct but any intending purchasers or tenants should not rely on them as statement or representation of fact but must satisfy themselves by inspection or otherwise as to the correctness of each of them, (iii) no person in the employment of Dourish & Day has any authority to make or give any representation or warranty whatever in relation to this property.

### You can reach us 9am to 9pm, 7 days a week



4 Crown Bridge, Penkridge, Staffordshire, ST19 5AA

hellopenkridge@dourishandday.co.uk